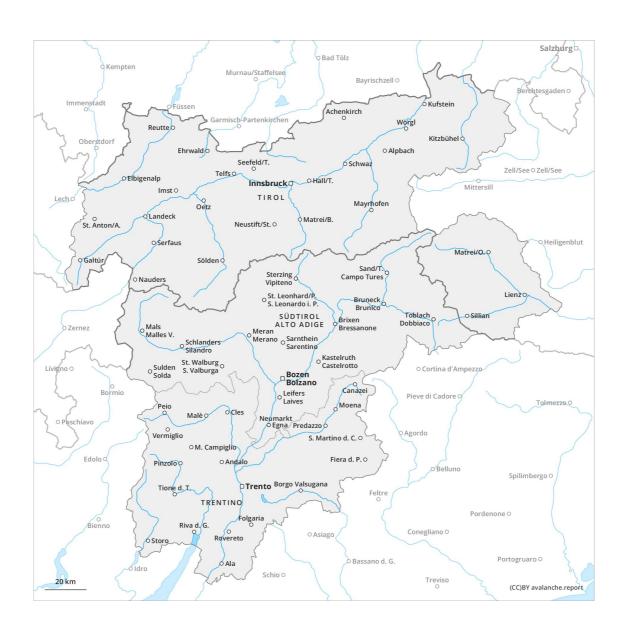
## Saturday 25 01 2020

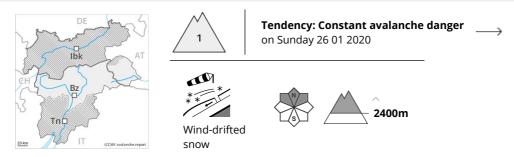
Published 24 01 2020, 17:00











# The backcountry touring conditions are generally favourable. Wind slabs require caution.

The somewhat older wind slabs are to be avoided in particular in extreme terrain. Mostly avalanches are only small and can be released by large loads. At high altitudes and in high Alpine regions avalanche prone locations are a little more prevalent. Adjacent to ridgelines avalanches can be triggered in deep layers of the snowpack and reach medium size in some cases. Apart from the danger of being buried, restraint should be exercised in view of the danger of avalanches sweeping people along and giving rise to falls. In steep terrain there is a danger of falling on the hard snow surface.

#### Snowpack

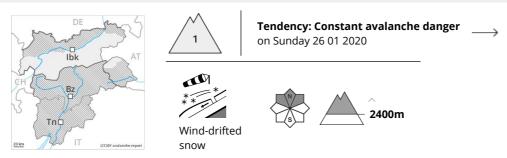
**Danger patterns** 

dp 6: cold, loose snow and wind

In some localities up to 5 cm of snow. will fall. The snowpack remains generally stable. In particular shady slopes where hard layers are lying on a weakly bonded old snowpack are unfavourable. Such avalanche prone locations are rather rare and are barely recognisable, even to the trained eye.

## Tendency





## Wind slabs adjacent to ridgelines.

The older wind slabs of the last few days must be evaluated with care and prudence in particular on northwest to north to northeast facing aspects above approximately 2400 m. They can be released, especially by large additional loads,. The fresh wind slabs are clearly recognisable to the trained eye. These can be released by a single winter sport participant in some cases at high altitudes and in high Alpine regions. Apart from the danger of being buried, restraint should be exercised in view of the danger of avalanches sweeping people along and giving rise to falls. Areas with glide cracks are to be avoided as far as possible.

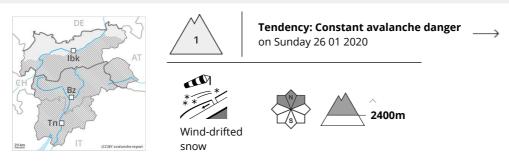
#### Snowpack

 Danger patterns
 dp 6: cold, loose snow and wind
 dp 2: gliding snow

In some localities 5 cm of snow. will fall. In particular in the regions exposed to the foehn wind moderate wind in the high Alpine regions. The snowpack will be subject to considerable local variations. Faceted weak layers exist in the snowpack especially above approximately 2400 m. In addition the rather small wind slabs of the last few days in particular adjacent to ridgelines and in gullies and bowls and generally in the high Alpine regions are prone to triggering in some cases still.

## Tendency





#### Wind slabs at elevated altitudes.

The clearly visible wind slabs of the last few days must be evaluated with care and prudence in particular on northwest to north to northeast facing aspects above the tree line. They can be released in isolated cases, but mostly only by large additional loads, above approximately 2400 m. Apart from the danger of being buried, restraint should be exercised in view of the danger of avalanches sweeping people along and giving rise to falls. Caution is to be exercised in areas with glide cracks.

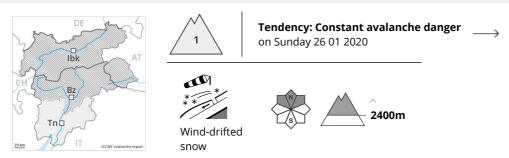
#### Snowpack

**Danger patterns** dp 6: cold, loose snow and wind dp 2: gliding snow

The snowpack will be subject to considerable local variations. Faceted weak layers exist in the snowpack especially above approximately 2400 m. In addition the rather small wind slabs of the last few days in particular adjacent to ridgelines and in gullies and bowls and generally in the high Alpine regions are prone to triggering in some cases still.

## Tendency





# The backcountry touring conditions are generally favourable. Wind slabs require caution.

The somewhat older wind slabs are to be avoided in particular in extreme terrain. Mostly avalanches are only small and can be released by large loads. At high altitudes and in high Alpine regions avalanche prone locations are a little more prevalent. Adjacent to ridgelines avalanches can be triggered in deep layers of the snowpack and reach medium size in some cases. Apart from the danger of being buried, restraint should be exercised in view of the danger of avalanches sweeping people along and giving rise to falls. In steep terrain there is a danger of falling on the hard snow surface.

#### Snowpack

**Danger patterns** dp 6: cold, loose snow and wind

The snowpack will be generally stable. In particular shady slopes where hard layers are lying on a weakly bonded old snowpack are unfavourable. Such avalanche prone locations are rather rare but are barely recognisable, even to the trained eye.

## Tendency