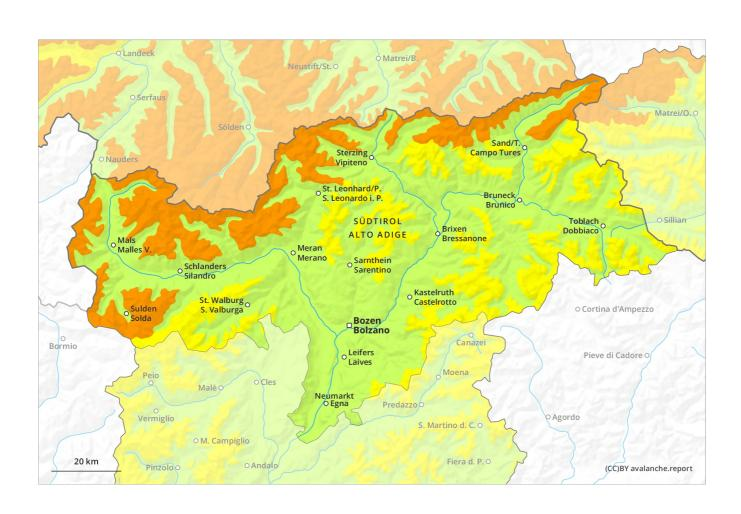
# Monday 22.03.2021

Published 21 03 2021, 17:00





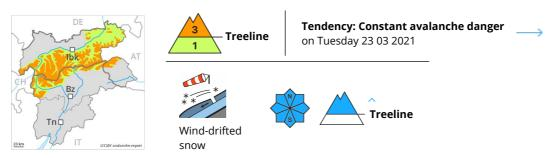


# Monday 22.03.2021

Published 21 03 2021, 17:00



### Danger Level 3 - Considerable



### Fresh wind slabs require caution.

As a consequence of a strong northerly wind, further wind slabs will form in particular in gullies and bowls and behind abrupt changes in the terrain. Caution is to be exercised on steep slopes in all aspects above the tree line. In some cases avalanches are large and can be released even by a single winter sport participant. Individual natural avalanches are possible, but they will be mostly small. The number and size of avalanche prone locations will increase with altitude. They are sometimes covered with new snow and are barely recognisable because of the poor visibility. Backcountry touring calls for experience in the assessment of avalanche danger.

#### Snowpack

 Danger patterns
 dp.6: cold, loose snow and wind
 dp.4: cold following warm / warm following cold

In particular in the north and in the northeast 10 to 20 cm of snow, and even more in some localities, will fall.

The fresh wind slabs are lying on soft layers in all aspects above the tree line. The wind slabs are bonding only slowly with the old snowpack, in particular on shady slopes. Whumpfing sounds and the formation of shooting cracks when stepping on the snowpack and released avalanches confirm this situation.

The snowpack will be subject to considerable local variations at high altitudes and in high Alpine regions. Snow depths vary greatly, depending on the infuence of the wind. In gullies and bowls, and behind abrupt changes in the terrain a lot of snow is lying.

The old snowpack will be stable over a wide area.

### Tendency

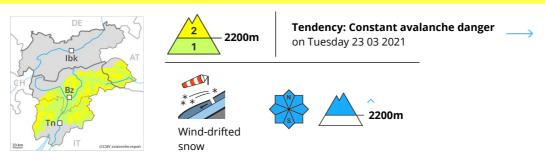
Wind slabs represent the main danger.

# Monday 22.03.2021

Published 21 03 2021, 17:00



### **Danger Level 2 - Moderate**



### The more recent wind slabs represent the main danger.

The sometimes avalanche-prone wind slabs are to be evaluated with care and prudence in all aspects, caution is to be exercised in particular on steep shady slopes above approximately 2200 m, as well as adjacent to ridgelines and in gullies and bowls. Here the likelihood of avalanches is higher. In isolated cases avalanches are medium-sized. The avalanche prone locations are clearly recognisable to the trained eye. In steep terrain there is a danger of falling on the hard snow surface.

#### Snowpack

**Danger patterns** 

dp.6: cold, loose snow and wind

The strong wind will transport the loosely bonded old snow. The wind slabs are bonding only slowly with the old snowpack, especially on steep, little used shady slopes.

The snowpack will be subject to considerable local variations at high altitudes and in high Alpine regions. Snow depths vary greatly, depending on the infuence of the wind. In gullies and bowls, and behind abrupt changes in the terrain a lot of snow is lying.

The old snowpack will be stable over a wide area.

### Tendency

Fresh wind slabs represent the main danger.