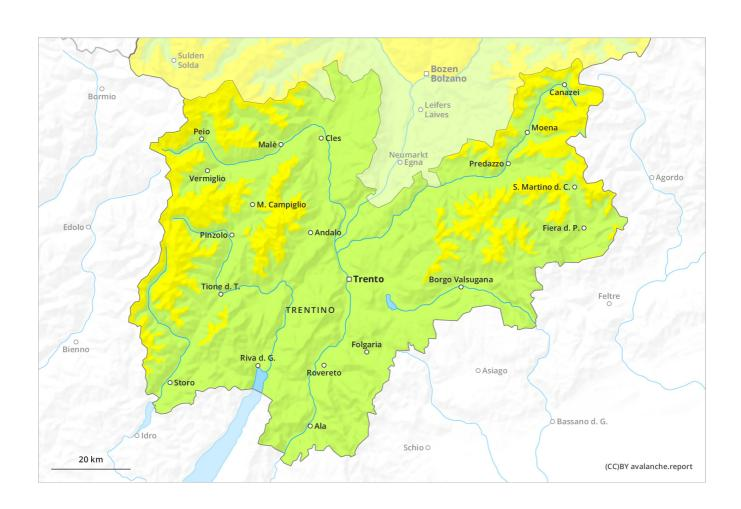
Updated 02 02 2022, 08:27





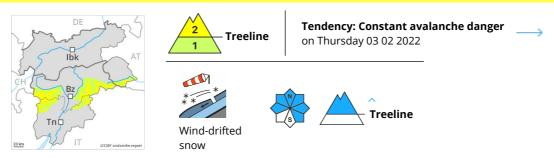




Updated 02 02 2022, 08:27



#### **Danger Level 2 - Moderate**



#### Wind slabs are to be evaluated with care and prudence.

Wind slabs represent the main danger. The fresh wind slabs can be released by a single winter sport participant in some cases at high altitudes and in high Alpine regions. The avalanche prone locations are to be found especially on steep shady slopes and adjacent to ridgelines and in pass areas. Avalanches are rather small. As a consequence of new snow and wind the wind slabs will increase in size additionally. They are to be avoided in steep terrain.

In steep terrain there is a danger of falling on the hard snow surface.

#### Snowpack

Danger patterns

dp.6: cold, loose snow and wind

5 to 15 cm of snow will fall. The wind will be strong to storm force. The strong wind will transport the snow. The wind slabs are lying on soft layers in particular on steep shady slopes. The old snowpack will be in most cases stable. At elevated altitudes snow depths vary greatly, depending on the infuence of the wind. Only a small amount of snow is lying for the time of year.

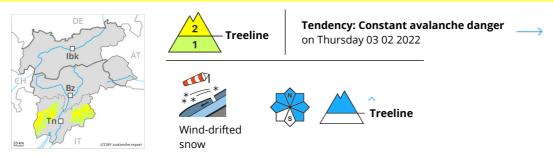
### Tendency

The avalanche danger will persist.

Updated 02 02 2022, 08:27



#### **Danger Level 2 - Moderate**



#### Wind slabs are to be evaluated with care and prudence.

Wind slabs represent the main danger. The fresh wind slabs can be released by a single winter sport participant in some cases at high altitudes and in high Alpine regions. The avalanche prone locations are to be found especially on steep shady slopes and adjacent to ridgelines and in pass areas. Avalanches are rather small. As a consequence of new snow and wind the wind slabs will increase in size additionally. They are to be avoided in steep terrain.

In steep terrain there is a danger of falling on the hard snow surface.

#### Snowpack

Danger patterns

(dp.6: cold, loose snow and wind )

Little snow will fall. The wind will be strong to storm force. The strong wind will transport the snow. The wind slabs are lying on soft layers in particular on steep shady slopes. The old snowpack will be in most cases stable. At elevated altitudes snow depths vary greatly, depending on the infuence of the wind. Only a small amount of snow is lying for the time of year.

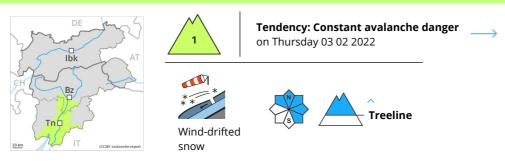
### Tendency

The avalanche danger will persist.

Updated 02 02 2022, 08:27



#### **Danger Level 1 - Low**



#### Wind slabs require caution.

Wind slabs represent the main danger. Fresh and somewhat older wind slabs can be released in isolated cases at high altitudes and in high Alpine regions. The avalanche prone locations are to be found in particular on very steep shady slopes and adjacent to ridgelines and in gullies and bowls. Mostly avalanches are small. As a consequence of the strong wind the wind slabs will increase in size additionally. They are to be avoided especially in very steep terrain.

In steep terrain there is a danger of falling on the hard snow surface.

#### Snowpack

**Danger patterns** 

dp.6: cold, loose snow and wind

The wind will be strong to storm force. The strong wind will transport the snow. The wind slabs are lying on soft layers in particular on steep shady slopes. The old snowpack will be in most cases stable. At elevated altitudes snow depths vary greatly, depending on the infuence of the wind. Only a small amount of snow is lying for the time of year.

## Tendency

Low avalanche danger will prevail.