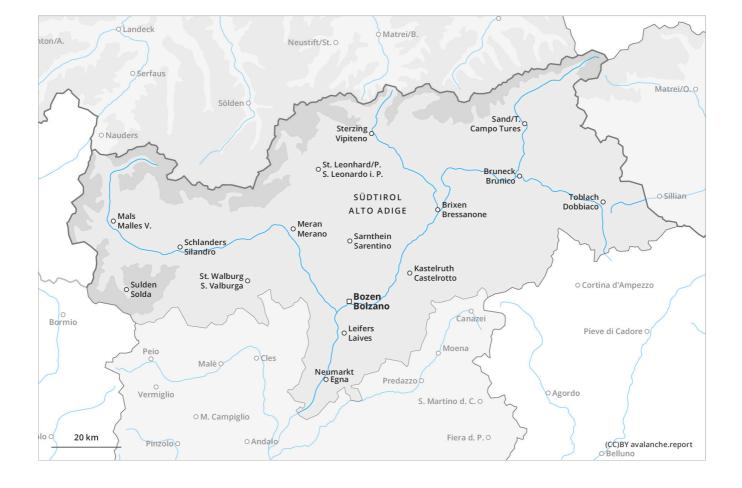
# Avalanche.report Thursday 09.03.2023





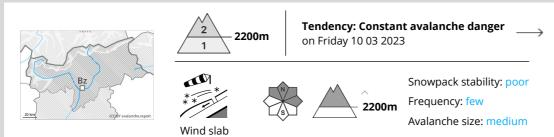








# **Danger Level 2 - Moderate**




# Fresh wind slabs require caution.

As a consequence of a strong to storm force westerly wind, sometimes avalanche prone wind slabs will form. These avalanche prone locations are to be found in particular on northwest to north to east facing aspects above approximately 2200 m, especially on very steep slopes.

Avalanches can additionally in very isolated cases be released in near-ground layers at high altitude. These avalanche prone locations are to be found in particular on very steep shady slopes and at transitions from a shallow to a deep snowpack. Caution is to be exercised in particular adjacent to ridgelines. They are very rare but are difficult to recognise.

In many places there is a danger of falling on the hard snow surface.

#### Snowpack



(dp.6: cold, loose snow and wind)

( dp.1: deep persistent weak layer )

The fresh wind slabs are lying on surface hoar in some places on shady slopes above approximately 2200 m.

In very isolated cases weak layers exist in the old snowpack, in particular on shady slopes at high altitude in areas where the snow cover is rather shallow.

The weather conditions as the day progresses will give rise to slight moistening of the snowpack in some cases, in particular at intermediate and high altitudes.

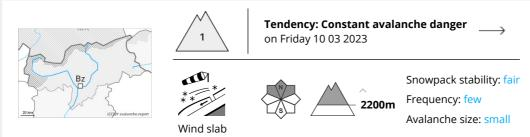
# Tendency

Fresh wind slabs require caution. Some snow will fall on Friday, in particular in the northwest.





#### **Danger Level 1 - Low**



### Low avalanche danger will persist.

Winter sport participants can release avalanches now only rarely.

The fresh wind slabs are to be evaluated with care and prudence on very steep shady slopes at elevated altitudes.

Avalanches can in very isolated cases be released in the weakly bonded old snow at high altitude. These avalanche prone locations are to be found in particular on very steep shady slopes and at transitions from a shallow to a deep snowpack. They are very rare but are difficult to recognise.

In steep terrain there is a danger of falling on the hard snow surface.

Snowpack
----------

Danger patterns

dp.6: cold, loose snow and wind ) ( dp.1: deep persistent weak layer )

In some cases wind slabs are lying on soft layers, especially on shady slopes above approximately 2200 m. In very isolated cases weak layers exist in the centre of the snowpack, in particular on steep shady slopes at high altitude.

The weather conditions as the day progresses will give rise to slight moistening of the snowpack in some cases, in particular at intermediate and high altitudes.

### Tendency

Low avalanche danger will persist. Fresh wind slabs require caution.

