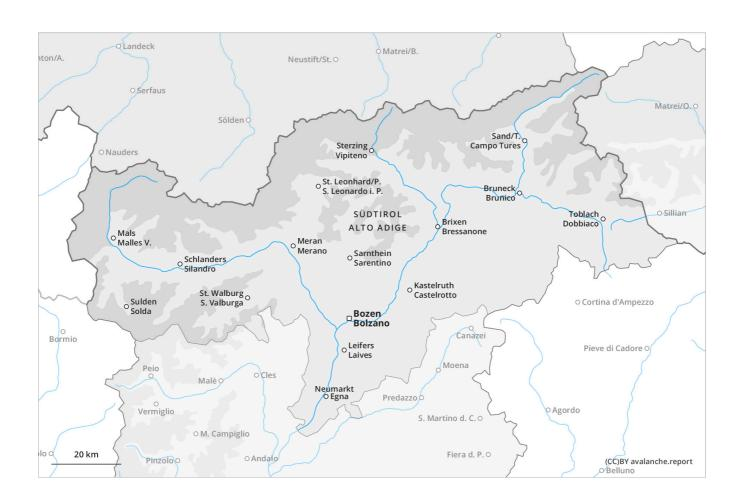
Wednesday 20.12.2023

Published 19 12 2023, 17:00



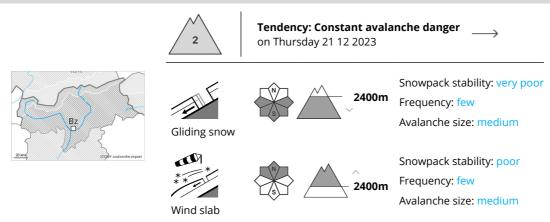








Danger Level 2 - Moderate



Gliding snow represents the main danger. Wind slabs require caution.

A certain danger of gliding avalanches exists. This applies on steep east, south and west facing slopes below approximately 2400 m. Areas with glide cracks are to be avoided as far as possible.

The somewhat older wind slabs are in individual cases still prone to triggering especially on very steep shady slopes above approximately 2400 m. These can especially at their margins be released by a single winter sport participant and reach medium size. The avalanche prone locations are easy to recognise. Caution is to be exercised in particular in gullies and bowls, and behind abrupt changes in the terrain.

Weak layers in the old snowpack can be released especially by large additional loads in particular at transitions from a shallow to a deep snowpack, when entering gullies and bowls for example. Avalanche prone locations are to be found on very steep shady slopes above approximately 2200 m. These places are very rare but are difficult to recognise. Avalanches can reach large size in isolated cases.

Snowpack

 Danger patterns
 dp.2: gliding snow
 dp.6: cold, loose snow and wind

Sunshine and high temperatures gave rise to gradual moistening of the snowpack. Towards its base, the snowpack is moist. This applies at low and intermediate altitudes.

Wind slabs are lying on soft layers in particular on near-ridge shady slopes at high altitudes and in high Alpine regions. This applies in particular on shady slopes.

Towards its base, the snowpack is faceted.

Some snow will fall in some localities.

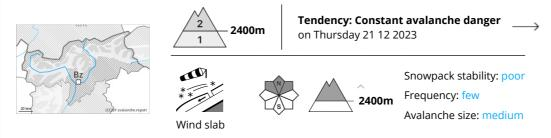
Tendency

The avalanche danger will persist.





Danger Level 2 - Moderate



Wind slabs require caution.

The no longer entirely fresh wind slabs are in some cases still prone to triggering above approximately 2400 m. Wind slabs can in very isolated cases be released by a single winter sport participant and reach medium size. Very isolated avalanche prone locations are to be found in particular on very steep shady slopes. Caution is to be exercised in particular adjacent to ridgelines and in gullies and bowls.

Weak layers in the old snowpack can be released in very isolated cases in particular at transitions from a shallow to a deep snowpack, when entering gullies and bowls for example. This applies on very steep shady slopes above approximately 2400 m. The avalanche prone locations are very rare but are barely recognisable.

In the regions with a lot of snow individual gliding avalanches are possible.

Snowpack

Danger patterns dp.6: cold, loose snow and wind dp.7: snow-poor zones in snow-rich surrounding

The wind slabs are lying on soft layers in particular on shady slopes at elevated altitudes. Faceted weak layers exist in the centre of the snowpack in particular above approximately 2400 m. Sunshine and high temperatures will give rise as the day progresses to slight moistening of the snowpack in particular on sunny slopes.

Tendency

Wind slabs require caution.



Danger Level 1 - Low







Snowpack stability: poor Frequency: few Avalanche size: small

Wind slabs require caution.

The wind slabs are in individual cases still prone to triggering in particular on very steep shady slopes above approximately 2400 m. The mostly small wind slabs are clearly recognisable to the trained eye. Caution is to be exercised in particular adjacent to ridgelines and in gullies and bowls.

In addition as the day progresses on south facing slopes, very occasional mostly small loose snow avalanches are possible.

Snowpack

Danger patterns

dp.6: cold, loose snow and wind

The wind slabs are lying on soft layers in particular on shady slopes at elevated altitudes. Sunshine and high temperatures will give rise as the day progresses to slight moistening of the snowpack in particular on sunny slopes.

Tendency

Wind slabs require caution.



Danger Level 1 - Low





Tendency: Constant avalanche danger on Thursday 21 12 2023

A generally favourable avalanche situation will prevail. Wet loose snow avalanches are possible.

The wind slabs are small and can only be released in isolated cases. Individual avalanche prone locations are to be found in particular adjacent to ridgelines and in gullies and bowls, and behind abrupt changes in the terrain, especially on very steep shady slopes at elevated altitudes.

As a consequence of warming during the day and solar radiation individual wet loose snow avalanches are possible, but they will be mostly small. This applies on extremely steep sunny slopes.

Snowpack

Wind slabs are to be found in particular adjacent to ridgelines and in gullies and bowls. They are mostly small and unlikely to be released now. Sunshine and high temperatures will give rise as the day progresses to increasing moistening of the snowpack especially on sunny slopes. Snow depths vary greatly above the tree line, depending on the infuence of the wind.

Tendency

Moist and wet snow slides are still possible.