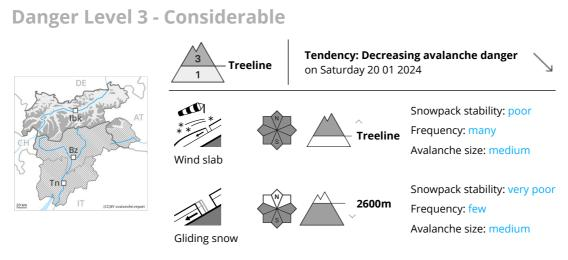


| 1 | 2 | 3 | 4 | 5 |
|-----|----------|--------------|------|-----------|
| low | moderate | considerable | high | very high |







Wind slabs represent the main danger.

The fresh and somewhat older wind slabs are lying on the unfavourable surface of an old snowpack. These can be released by a single winter sport participant above the tree line. This also applies in areas close to the tree line. The wind slabs are covered with new snow in some cases and therefore difficult to recognise. They are to be avoided as far as possible. The avalanche prone locations are to be found in particular in gullies and bowls in all aspects, but in isolated cases also adjacent to ridgelines. Avalanches are mediumsized. Restraint should be exercised because avalanches can sweep people along and give rise to falls. Low and intermediate altitudes: Individual moist loose snow avalanches are possible, but they will be mostly small.

In addition further individual gliding avalanches are possible, in particular on steep east, south and west facing slopes below approximately 2600 m. In isolated cases the gliding avalanches are quite large, in particular in the regions with a lot of snow. Areas with glide cracks are to be avoided.

Snowpack

Danger patterns

(dp.6: cold, loose snow and wind)

5 to 15 cm of snow, and up to 20 cm in some localities, has fallen. As a consequence of new snow and a strong wind from westerly directions, further wind slabs formed in the last few days in particular in gullies and bowls and behind abrupt changes in the terrain. The sometimes new snow-covered wind slabs are lying on the unfavourable surface of an old snowpack. They are rather small but prone to triggering.

Towards its base, the snowpack is largely stable. Snow depths vary greatly above the tree line, depending on the infuence of the wind. The snowpack will be subject to considerable local variations. The rain gave rise to significant moistening of the snowpack in particular at low and intermediate altitudes.

Tendency

The fresh wind slabs are bonding only slowly with the old snowpack. Slight decrease in danger of dry



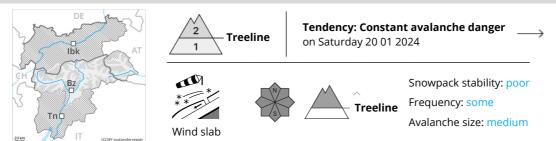


avalanches.





Danger Level 2 - Moderate



Fresh wind slabs are easy for the trained eye to recognise but prone to triggering.

The fresh and somewhat older wind slabs can be released by a single winter sport participant in some cases above the tree line. This also applies in areas close to the tree line. The avalanche prone locations are to be found in particular adjacent to ridgelines and in gullies and bowls in all aspects. The wind slabs are clearly recognisable to the trained eye. They are to be avoided as far as possible. In some cases avalanches are medium-sized. Even a small avalanche can sweep winter sport participants along and give rise to falls.

In addition further very occasional gliding avalanches are possible, in particular on steep east, south and west facing slopes below approximately 2600 m. In isolated cases the gliding avalanches are quite large, in particular in the regions with a lot of snow. Areas with glide cracks are to be avoided.

Snowpack

Danger patterns

(dp.6: cold, loose snow and wind

In some regions up to 15 cm of snow, and even more in some localities, has fallen since Wednesday. Over a wide area over a wide area 5 to 10 cm of snow, and even more in some localities, will fall. As a consequence of the sometimes strong wind the wind slabs will increase in size additionally. The wind slabs are lying on the unfavourable surface of an old snowpack.

Towards its base, the snowpack is largely stable. Snow depths vary greatly above the tree line, depending on the infuence of the wind. The snowpack will be subject to considerable local variations.

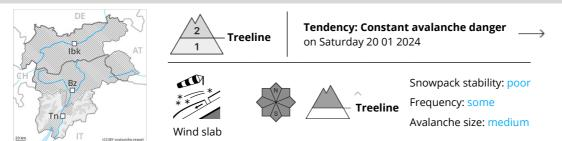
Tendency

Fresh wind slabs require caution. The wind slabs remain prone to triggering.





Danger Level 2 - Moderate



The more recent wind slabs represent the main danger.

Some fresh snow and in particular the sometimes deep wind slabs are to be evaluated with care and prudence in all aspects and above the tree line. The fresh wind slabs are bonding only slowly with the old snowpack. These can be released easily by a single winter sport participant.

The avalanche prone locations are to be found in particular adjacent to ridgelines and in gullies and bowls in all aspects. The wind slabs are clearly recognisable to the trained eye. They are to be avoided.

Snowpack

Danger patterns

dp.6: cold, loose snow and wind

Over a wide area 5 to 10 cm of snow, and even more in some localities, will fall on Friday above approximately 1000 m. The soft wind slabs are poorly bonded with the old snowpack above the tree line. Some fresh snow and in particular the sometimes deep wind slabs can be released easily, or, in isolated cases naturally in all aspects above the tree line.

Snow depths vary greatly, depending on the infuence of the wind. Towards its base, the snowpack is largely stable.

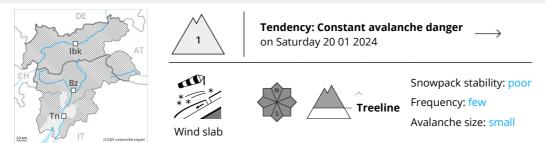
Tendency

The wind slabs of the last few days must be evaluated with care and prudence.





Danger Level 1 - Low



New snow and wind slabs require caution.

The fresh and somewhat older wind slabs can be released by a single winter sport participant. Caution is to be exercised in particular adjacent to ridgelines in gullies and bowls, and behind abrupt changes in the terrain. Mostly avalanches are small.

Snowpack

Danger patterns

dp.6: cold, loose snow and wind

The wind slabs of the last few days are poorly bonded with the old snowpack. The fresh wind slabs can be released easily. or in isolated cases naturally,.

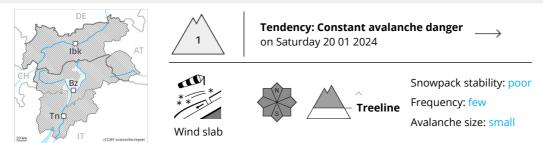
Tendency

The fresh wind slabs remain prone to triggering.





Danger Level 1 - Low



Wind slabs require caution.

The fresh and somewhat older wind slabs can be released in isolated cases, especially at their margins. Caution is to be exercised in particular adjacent to ridgelines in gullies and bowls, and behind abrupt changes in the terrain. Mostly avalanches are small.

Snowpack

Danger patterns

dp.6: cold, loose snow and wind

Over a wide area up to 5 cm of snow, and even more in some localities, will fall. Wind slabs are lying on soft layers in particular on steep shady slopes. The old snowpack will be quite stable.

Tendency

Wind slabs require caution.

